

# 

# **One-dimensional PSD**

Plastic package

## 1-D PSD with small plastic package

Hamamatsu offers a variety of 1-D PSDs (position sensitive detectors) molded into plastic packages. These PSDs feature excellent position detection resolution, high resistance to disturbance background light and high reliability.

### Features

- **Excellent position detection resolution**
- High reliability
- **■** Thin, miniature plastic package
- Clear package passing wide wavelength range or visible-cut package reducing background light noise
- Surface mount packages are available.
- **→ High interelectrode resistance: S3274-05, S7105-05**

### - Applications

- → Auto focus camera
- Range finders
- Optical proximity switches
- Displacement meters

### Structure / Absolute maximum ratings

		Dimensional outline			Absolute maximum ratings					
Type no.	Package		Photosensitive area	Resistance length	Reverse voltage VR max	Operating temperature Topr	Storage temperature Tstg			
			(mm)	(mm)	(V)	(°C)	(°C)			
S4583-04	Curface mount type visible sut	(1)	1 × 3	3		I				
S4584-04	Surface mount type, visible-cut	(1)	1 × 3.5	3.5						
S4584-06	Surface mount type, clear									
S3274-05	DIP type, visible-cut	(2)			20	-25 to +85	-40 to +100			
S7105-04	Surface mount type, visible-cut									
S7105-06	Surface mount type, clear	(3)	1 × 4.2	4.2						
S7105-05	Surface mount type, visible-cut									

Note: Exceeding the absolute maximum ratings even momentarily may cause a drop in product quality. Always be sure to use the product within the absolute maximum ratings.

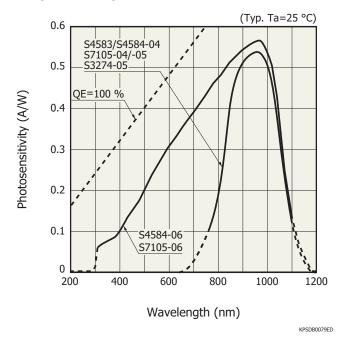
This product does not support lead-free soldering. For details on reflow soldering conditions for surface-mount components, please contact our sales office.

### **■** Electrical and optical characteristics (Typ. Ta=25 °C, unless otherwise noted)

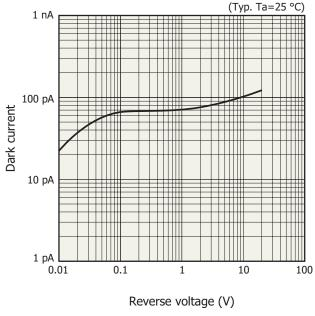
Type no.	Spectral response range λ	Peak sensitivity wavelength $\lambda p$	Photosensitivity S		Interelectrode resistance Rie Vb=0.1 V		Position detection error *1 VR=1 V Light spot size=\$300 µm		Tot	Dark current ID VR=1 V		Temp. coefficient of ID TCID	V <sub>R</sub> =1 V R <sub>L</sub> =1 kΩ		Terminal capacitance Ct VR=1 V f=10 kHz	
			λ=650 nm	λ=890 nm	Min.	Тур.	Max.	Тур.	Max.	RL=1 kΩ	Тур.	Max.	TCID	λ=650 nm	λ=890 nm	I – IO KIIZ
	(nm)	(nm)	(A/W)	(A/W)	$(k\Omega)$	(kΩ)	(kΩ)	(µm)	(µm)	(µA)	(nA)	(nA)	(times/°C)	(µs)	(µs)	(pF)
S4583-04	760 to 1100	960	-	0.51	100	140	180	±10	±30	30	0.05	1	1.15	-	10	15
S4584-04	760 to 1100	960	-	0.51		140	180	±15	±35	30 15	0.05	1	1.15	-	10	
S4584-06	320 to 1100		0.38	0.55										3		15
S3274-05	760 to 1100		-	0.51		400	480							-	15	
S7105-04	760 to 1100	960	-	0.51	100 140 320 400	180			30				-	5		
S7105-06	320 to 1100		0.38	0.55		140   10	190	±15	±40	30	0.1	2	1.15	2	5	40
S7105-05	760 to 1100		-	0.51		480			15			. [	-	10		

<sup>\*1:</sup> In the range 75% from the center of the photosensitive area to the edge

### Spectral response



### **₽** Dark current vs. reverse voltage

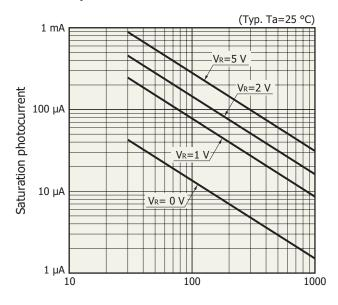


KPSDB0004EG

<sup>\*2:</sup> This indicates the upper limit of the photocurrent linearity over the entire incident light quantity and is defined as the photocurrent at a point where the linearity deviates by 10%.

<sup>\*3:</sup> Time required for output change from 10 to 90% of the steady output value when stepped function light is input to the PSD

### Saturation photocurrent vs. interelectrode resistance



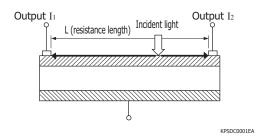
Interelectrode resistance  $(k\Omega)$ 

### - Definition of position detection error

When the electrical center of a PSD is assumed to be the position of incident light where light current I1 equals I2, position detection error at each incident position can be defined by the following equation.

Position detection error (µm) = Incident position - 
$$\frac{I2 - I1}{I1 + I2} \times \frac{L}{2}$$

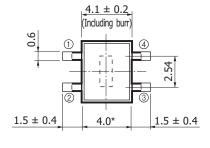
The electrical center is viewed as 0, I1 as (+), and I2 as (-).

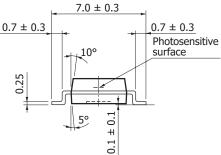


KPSDB0003EA

### - Dimensional outlines (unit: mm)

(1) S4583-04, S4584-04/-06 (Surface mount type)





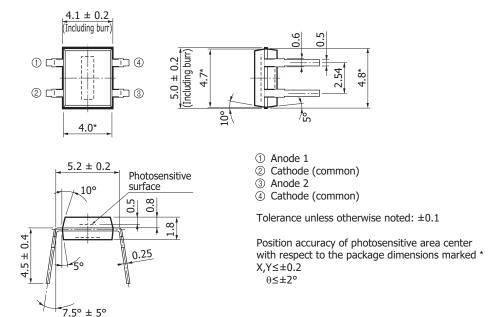
- 5.0 ± 0.2 (Including burn) 4.7\* 5° 5° 4.8\*
  - ① Anode 1
  - ② Cathode (common)
  - 3 Anode 2
  - 4 Cathode (common)

Tolerance unless otherwise noted: ±0.1

Position accuracy of photosensitive area center with respect to the package dimensions marked \*  $X,Y \le \pm 0.2$   $\theta \le \pm 2^{\circ}$ 

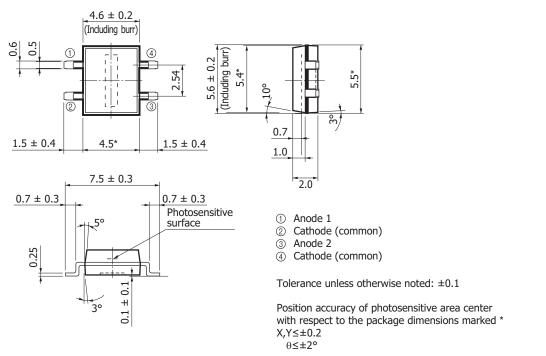
KPSDA0022EA

### (2) S3274-05



KPSDA0063EA

### (3) S7105-04/-05/-06 (Surface mount type)



KPSDA0047EA

### **One-dimensional PSD**

### Plastic package

### Related information

www.hamamatsu.com/sp/ssd/doc\_en.html

- Precautions
  - · Disclaimer
  - · Metal, ceramic, plastic package products
  - · Surface mount type products
- Technical information
  - · PSD

Information described in this material is current as of April 2019.

Product specifications are subject to change without prior notice due to improvements or other reasons. This document has been carefully prepared and the information contained is believed to be accurate. In rare cases, however, there may be inaccuracies such as text errors. Before using these products, always contact us for the delivery specification sheet to check the latest specifications.

The product warranty is valid for one year after delivery and is limited to product repair or replacement for defects discovered and reported to us within that one year period. However, even if within the warranty period we accept absolutely no liability for any loss caused by natural disasters or improper product use. Copying or reprinting the contents described in this material in whole or in part is prohibited without our prior permission.

# AMAMATSU

www.hamamatsu.com

HAMAMATSU PHOTONICS K.K., Solid State Division

1126-1 Ichino-cho, Higashi-ku, Hamamatsu City, 435-8558 Japan, Telephone: (81)53-434-3311, Fax: (81)53-434-5184

1120-1 ICTIII10-CTIO, HIgdsfil-RU, HaffidfildSU City, 4-35-655 Japan, Telephone: (19)08-231-0960, Fax: (1))098-231-1218, E-mail: usa@hamamatsu.com
Germany: Hamamatsu Corporation: 360 Foothill Road, Bridgewater, N.J. 08807, U.S.A., Telephone: (19)08-231-0960, Fax: (1))098-231-1218, E-mail: usa@hamamatsu.com
Germany: Hamamatsu Photonics Deutschland GmbH: Arzbergerstr. 10, D-82211 Herrsching am Ammersee, Germany, Telephone: (49)8152-375-0, Fax: (49)8152-265-8, E-mail: info@hamamatsu.de
France: Hamamatsu Photonics France S.A.R.L.: 19, Rue du Saule Trapu, Parc du Moulin de Massy, 91882 Massy Cedex, France, Telephone: (33)1 69 53 71 00, Fax: (33)1 69 53 71 10, E-mail: info@hamamatsu.fr
United Kingdom: Hamamatsu Photonics Norden AB: Torshamnsgatan 35 16440 Kista, Sweden, Telephone: (46)8-509 031 00, Fax: (46)8-509 031 01, E-mail: info@hamamatsu.se
Italy: Hamamatsu Photonics Italia S.r.l.: Strada della Moia, 1 int. 6, 20020 Arese (Milano), Italy, Telephone: (39)02-93 58 17 33, Fax: (39)02-93 58 17 41, E-mail: info@hamamatsu.it
China: Hamamatsu Photonics (China) Co., Ltd.: B1201, Jiaming Center, No.27 Dongsanhuan Bellu, Chaoyang District, 100020 Beijing, P.R.China, Telephone: (86)10-6586-6006, Fax: (86)10-6586-2866, E-mail: hpc@hamamatsu.com.cn
Taiwan: Hamamatsu Photonics Taiwan Co., Ltd.: 8F-3, No. 158, Section2, Gongdao 5th Road, East District, Hsinchu, 300, Taiwan R.O.C. Telephone: (86)3-659-0080, Fax: (886)3-659-0081, E-mail: info@hamamatsu.com.tw